



SEG Awards Level 3 Diploma in Dog Grooming

England - 610/3152/5



#### **About Us**

At Skills and Education Group Awards we continually invest in high quality qualifications, assessments and services for our chosen sectors. As a UK leading sector specialist, we continue to support employers and skills providers to enable individuals to achieve the skills and knowledge needed to raise professional standards across our sectors.

Skills and Education Group Awards has an on-line registration system to help customers register learners on its qualifications, units and exams. In addition, it provides features to view exam results, invoices, mark sheets and other information about learners already registered.

The system is accessed via a web browser by connecting to our secure website using a username and password: Skills and Education Group Awards Secure Login

#### **Sources of Additional Information**

Skills and Education Group Awards website www.skillsandeducationgroupawards.co.uk provides access to a wide variety of information.

## Copyright

All rights reserved. No part of this publication may be reproduced, stored in a retrieval system, or transmitted in any form or by any means, electronic, mechanical, photocopying, recording or otherwise, without the prior permission of the publishers.

This document may be copied by approved centres for the purpose of assessing learners. It may also be copied by learners for their own use.

## **Specification Code**

The specification code is D9240-03.

Issue	Date	Details of change
1.0	1 <sup>st</sup> September 2023	New qualification guide
2.3	May 2024	Updated command verbs for some AC's from 'Demonstrate'

This guide should be read in conjunction with the Indicative Content document which is available on our secure website using the link above.



### **Contents**

About Us	2
Sources of Additional Information	2
Copyright	2
Specification Code	2
Introduction	4
Pre-requisites	4
Qualification Structure and Rules of Combination	4
Aims	5
Target Group	5
Assessment	5
Practice Assessment Material	5
Teaching Strategies and Learning Activities	5
Progression Opportunities	6
Tutor / Assessor Requirements	6
Language	6
Qualification Summary	7
Unit Details	8
Styling and Finishing of Dogs	9
Animal Health and Welfare	12
Assess and Plan Dog Grooming Work	15
Canine Health and First Aid	17
Dog Grooming Health Checks on a Dog	20
Engaging with Dog Grooming Clients	23
Recognition of Prior Learning (RPL), Exemptions, Credit Transfers and Equivalencies	25
Certification	26
Exemptions	26
Glossary of Terms	27

This is a live document and as such will be updated when required. It is the responsibility of the approved centre to ensure the most up-to-date version of the Qualification Guide is in use. Any amendments will be published on our website and centres are encouraged to check this site regularly.



#### Introduction

The SEG Awards Level 3 Diploma in Dog Grooming is designed to develop knowledge and skills in Dog Grooming. Including styling and finishing of dogs, assessing and planning dog grooming work, in addition to animal health and welfare. The knowledge and skills gained will prepare learners to progress onto higher programmes of study, and related qualifications, in Dog Grooming.

## **Pre-requisites**

There are no entry requirements for this qualification, however, learners should be working to at least a Level 2.

Learners could complete the SEG Awards Level 3 Award in Dog Grooming or SEG Awards Level 3 Certificate in Dog Grooming prior to this qualification.

Skills and Education Group Awards expects approved centres to recruit with integrity on the basis of a trainee's ability to contribute to and successfully complete all the requirements of a unit(s) or the full qualification.

## Qualification Structure and Rules of Combination

## Rules of Combination: Level 3 Diploma in Dog Grooming

Learners must achieve 38 credits must come from the mandatory units.

Unit	<b>Unit Number</b>	Level	<b>Credit Value</b>	GL		
Mandatory Group Min Credit Target - 38						
Styling and Finishing of Dogs	D/650/8243	3	24	175		
Animal Health and Welfare	J/650/8237	3	2	13		
Assess and Plan Dog Grooming Work	L/650/8239	3	2	13		
Canine Health and First Aid	T/650/8240	3	1	6		
Dog Grooming Health Checks on a Dog	Y/650/8241	3	7	50		
Engaging with Dog Grooming Clients	A/650/8242	3	2	13		



#### **Aims**

The SEG Awards Level 3 Diploma in Dog Grooming aims to facilitate learners' progression for a career in Dog Grooming. The qualification covers:

- gaining the knowledge and skills surrounding the styling and finishing of dogs.
- gaining the knowledge and skills surrounding promoting and maintaining animal health and welfare, including recording and reporting on an animal's physical condition and potential welfare issues.
- gaining the knowledge and skills to assess, plan and record all aspects of dog grooming.
- gaining the knowledge and skills of Canine Health and first aid, including an understanding of how to assess and examine injured dogs, in addition to how to treat the injuries.
- gaining the knowledge and skills to complete health checks on a dog during dog grooming.
- gaining the knowledge and skills to effectively engage with dog grooming clients.

## **Target Group**

The SEG Awards Level 3 Diploma in Dog Grooming is designed for learners, over the age of 16, who wish to enter the industry and expand their skillset.

#### **Assessment**

Internal assessment, internal and external moderation. Specific requirements and restrictions may apply to individual units within qualifications. Please check unit and qualification details for specific information.

## **Practice Assessment Material**

Skills and Education Group Awards confirm that there is no practice material available for the SEG Awards Level 3 Diploma in Dog Grooming.

## **Teaching Strategies and Learning Activities**

Centres should adopt a delivery approach which supports the development of all individuals. The aims and aspirations of all the learners, including those with identified special needs or learning difficulties/disabilities, should be considered and appropriate support mechanisms put in place.



## **Progression Opportunities**

Learners who achieve this qualification could progress onto higher levels of Dog Grooming.

Centres should be aware that Reasonable Adjustments, which may be permitted for assessment, may in some instances limit a learner's progression into the sector. Centres must, therefore, inform learners of any limits their learning difficulty may impose on future progression.

## **Tutor / Assessor Requirements**

Skills and Education Group Awards require those involved in the teaching and assessment process to be suitably experienced and / or qualified. Assessors should also be trained and qualified to assess or be working towards appropriate qualifications.

Those responsible for Internal Quality Assurance (IQA) must be knowledgeable of the subject/occupational area to a suitable level to carry out accurate quality assurance practices and processes.

## Language

This specification and associated assessment materials are in English only.



## **Qualification Summary**

Qualification								
SEG Awards Level 3 Diploma in Dog Grooming								
Qualification Purpose	Prepare for further learning or training and/or develop knowledge and/or skills in a subject area							
Age Range	Pre 16		16-18	✓	18+	✓	19+	✓
Regulation	The above qualifications are regulated by:  • Ofqual							
Assessment	Portfolio of Evidence							
Type of Funding Available	See FaL	A (	Find a Le	ear	ning A	im	1)	
Grading	Pass/Fail Only							
<b>Operational Start Date</b>	01/09/2023							
Review Date	31/08/2026							
Operational End Date								
Certification End Date								
Guided Learning (GL)	270 hou	rs						
Total Qualification Time (TQT)	385 Hou	ırs						
Credit Value	38							
Skills and Education Group Awards Sector	Animal (	Car	e					
Regulator Sector	3.3 - An science	ima	al care a	nd	veteri	ina	ry	
Support from Trade Associations								



## **Unit Details**



## **Styling and Finishing of Dogs**

Unit Reference	D/650/8243				
Level	3				
Credit Value	24				
Guided Learning (GL)	175 hours				
Unit Summary	On completion of this unit, learners will gain the knowledge and skills surrounding the styling and finishing of dogs.				
Learning Outcomes (1 to 6)	Assessment Criteria (1.1 to 6.3)				
The learner will	The learner can				
Be able to work safely whilst styling and finishing dogs	<ul> <li>1.1 Promote health and safety whilst styling and finishing dogs</li> <li>1.2 Assess the dog's behaviour and character</li> <li>1.3 Identify signs of stress in a dog</li> <li>1.4 Demonstrate the correct handling and restraint techniques when</li> </ul>				
	styling and finishing dogs  1.5 Evaluate techniques used in accordance with dog's temperament				
Be able to provide accurate recordings whilst dog grooming	<ul><li>2.1 Demonstrate accurately recording the equipment used</li><li>2.2 Demonstrate accurately recording the relevant information following styling and finishing</li></ul>				
3. Be able to prepare for the styling and finishing of different dog types	3.1 Demonstrate the process of assessing the dog's coat type and condition to determine the appropriate grooming equipment				



Qualification Guidance						
	3.2	Explain the process of producing head shapes and styles in accordance with the client's request and different dog coat types				
	3.3	Outline the importance of discussing and following the client's request for styling				
	3.4	Outline how to achieve styling for different breed types				
	3.5	Outline how to achieve styling requirements for specific circumstances				
	3.6	Describe how to comply with the Animal Welfare Act during dog grooming work				
4. Be able to complete styling and finishing techniques for different coats and breeds of dogs	4.1	Produce style and finish techniques, within required timescales, according to client's expectations and dog coat type and breed, following health and safety procedures				
	4.2	Comply with the Animal Welfare Act during dog grooming work				
	4.3	Demonstrate the completion of 15 styling and finishing techniques across at least 10 breeds of dogs				
	4.4	Complete work in the required timescales and in line with health and safety requirements				
	4.5	Complete work in line with the agreed plan, coat type, breed and client requirements				
5. Be able to maintain and use equipment for the styling and finishing of dogs	5.1	Explain the importance and methods of maintaining equipment for use				



Qualification Guidance		
	5.2 Apply the appropriate grooming equipment based on the dog's coatype and condition	t
	5.3 Ensure equipment is prepared, used and maintained in a safe and effective condition throughout	I
	5.4 Identify the equipment used for styling and finishing dogs	
	5.5 Demonstrate the correct and safe use of equipment to ensure high levels of animal welfare	
6. Be able to complete the bathing and drying of a range of dogs safely	6.1 Demonstrate the correct handling techniques and safe use of equipment whilst bathing dogs	
	6.2 Demonstrate correct bathing techniques including the use of shampoo appropriate to the dog's coat	
	6.3 Demonstrate correct drying techniques appropriate to the dog coat	's



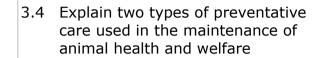
## **Animal Health and Welfare**

Unit Reference	J/6	50/8237			
Level		3			
Credit Value					
Guided Learning (GL)	13 I	nours			
Unit Summary	On completion of this unit, learners we gain the knowledge and skills surrounding promoting and maintaining animal health and welfare, including recording and reporting on an animal physical condition and potential welfacissues.				
Learning Outcomes (1 to 3)		essment Criteria L to 3.6)			
The learner will	The	learner can			
Be able to promote and maintain the health and welfare whilst dog grooming	1.1	Demonstrate working with animals in a way that promotes health and welfare, in line with legislation and minimises the likelihood of stress and injury			
	1.2	Enable animals to have the opportunities to maintain physical functioning using sufficient and effective opportunities to move			
	1.3	Monitor the physical condition and behaviour of the animal			
	1.4	Analyse the physical condition and behaviour of the animal			
	1.5	Report the physical condition and behaviour of animals in accordance with organisational requirements			
	1.6	Record five abnormal signs that could indicate welfare issues			
	1.7	Report five abnormal signs that could indicate welfare issues and			



Quantitation Canada		
		state who each sign should be reported to
	1.8	Demonstrate two procedures to promote an animal's health and welfare
	1.9	Record the reaction of the animal to the procedures undertaken
	1.10	Report recorded reaction of the animal to the procedures taken to the relevant member of staff
	1.11	Describe how to source assistance during an emergency to the animal's health or welfare
	1.12	Explain the appropriate actions to take during the following emergency situations:  • A collapsed dog  • A catastrophic bleed  • The sounding of a fire alarm
2. Be able to work in a safe manner with animals	2.1	Maintain health and safety whilst working with animals
	2.2	Maintain consistent working in accordance with relevant legislation, codes of practice and any additional requirements
	2.3	Carry out safe waste disposal, in line with relevant legislation and guidelines
3. Know how to promote and maintain the health and welfare whilst dog grooming	3.1	Describe different ways to work with animals which promote health and welfare
	3.2	Explain how to minimise stress and injury when working with animals
	3.3	Explain the visual signs and indications of potential issues with animal health and welfare





- 3.5 Describe how factors in the environment may be adjusted to maintain animal health and welfare
- 3.6 Outline the importance of an adequate water supply being provided to animals



## **Assess and Plan Dog Grooming Work**

Unit Reference	L/650/8239				
Level	3				
Credit Value	2				
Guided Learning (GL)	13 hours				
Unit Summary	On completion of this unit, learners will gain the knowledge and skills to assess, plan and record all aspects of dog grooming.				
Learning Outcomes (1 to 3)	Assessment Criteria (1.1 to 3.3)				
The learner will	The learner can				
Be able to assess and plan the dog grooming work	1.1 Assess the appearance of the dog				
	1.2 Evaluate the work taking into account the client's requests, breed of dog and its appearance				
	1.3 Plan the work taking into account the client request, breed of dog and its appearance				
	1.4 Plan the required trimming methods to be used				
	1.5 Outline potential issues which may occur				
	1.6 Explain how the potential issues can be effectively dealt with				
Be able to prepare,     maintain and use     equipment	2.1 Explain the importance of effectively maintaining equipment prior to use				
	2.2 Prepare and maintain equipment safely and effectively				
	2.3 Use appropriate tools and equipment to complete dog grooming work				



	2.4	Maintain accurate records of client requests and dog grooming work plans
3. Be able to promote health and safety and environmental good practice in dog grooming work	3.1	Demonstrate consistent safe working practices following legislation, codes of practice and any additional requirements
	3.2	Demonstrate the completion of work in a manner which minimises environmental damage
	3.3	Manage and dispose of waste in accordance with legislative requirements



## **Canine Health and First Aid**

Unit Reference	T/650/8240				
Level	3				
Credit Values	1				
Guided Learning (GL)	6 hours				
Unit Summary	On completion of this unit, learners will gain the knowledge and skills of Canine Health and first aid. Learners will gain understanding of how to assess and examine injured dogs, in addition to how to treat the injuries.				
Learning Outcomes (1 to 11)	Assessment Criteria (1.1 to 11.2)				
The learner will	The learner can				
Know the requirements canine first aid	1.1 Explain the restrictions of current legislation that need to be considered when dealing with an emergency				
	1.2 Explain the objectives of canine first aid				
	1.3 Identify who can perform emergency canine first aid				
Know the main classifications of emergencies	2.1 Explain the three main classifications of emergency				
J	2.2 Describe two potential emergency situations for each classification				
3. Know how to examine a injured dog	3.1 Describe the key areas to examine on an injured dog				
4. Understand the ABC of canine first aid	4.1 Outline the meaning of the ABC of canine first aid				
	4.2 Outline the ABC steps to complete when examining an injured dog				



		4.3	Explain ways to record key elements of canine first aid on a live dog to include:  • Pulse rate • Respiration rate
		4.4	Describe the differences between unconsciousness and collapse in the do
		4.5	Describe the clinical signs and management of a dog suffering from shock
		4.6	Describe the clinical signs and treatment of gastric dilation in a dog
		4.7	Describe the key clinical signs of impending cardiopulmonary arrest
5.	Be able to perform the recovery position and conduct resuscitation to a dog	5.1	Explain the process of putting a dog into the recovery position
		5.2	Demonstrate conducting CPR on a CPR manikin
6.	Be able to perform treatment to dog wounds	6.1	Describe the clinical signs of different types of haemorrhage in a dog
		6.2	Identify different types of wounds
		6.3	Explain the key steps when providing emergency first aid to treat a wound on a dog
		6.4	Demonstrate the dressing of a simulated wound, whilst taking the animals pulse and respiration rate
7.	Know about choking, stings and poisonings and how to perform treatment to a dog	7.1	Explain the process of performing the Heimlich manoeuvre on a dog
		7.2	Explain the process of treating insect stings and bites on a dog



Quantities of Caracanaca				
		7.3	Identify common poisonous substances found in the home	
		7.4	Outline the steps of the emergency procedure to follow when a dog is poisoned	
8.	Know the signs of hyperthermia and how to perform treatment to a dog	8.1	Describe the clinical signs and treatment of a dog with hyperthermia	
		8.2	Explain the process of taking any required temperature measurements from a dog during an emergency	
		8.3	Describe the clinical signs and treatment of a dog who has drowned	
9.	Know the signs of convulsion and how to perform treatment to a dog	9.1	Describe the clinical signs and treatment of a dog having a convulsion	
		9.2	Describe the clinical signs and treatment of a dog suffering from electrocution	
10.	Know about different burn types in dogs	10.1	Identify different types of burns	
		10.2	Describe the process of treating one type of burn on a dog	
11.	Know how to communicate in an emergency and the contents of a canine first aid kit	11.1	Describe how to deal with a client's dog in an emergency including the information required to communicate to the veterinary surgeon	
		11.2	List the basic contents of a canine first aid kit	



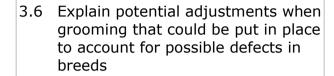
## **Dog Grooming Health Checks on a Dog**

Unit Reference	Y/650/8241	
Level	3	
Credit Value	7	
Guided Learning (GL)	50 hours	
Unit Summary	On completion of this unit, learners will gain the knowledge and skills to complete health checks on a dog during dog grooming.	
Learning Outcomes (1 to 3) The learner will	Assessment Criteria (1.1 to 3.8) The learner can	
Be able to complete dog grooming health checks	1.1 Demonstrate cor health check by appearance of a	assessing the
	1.2 Identify key anal appropriate mov	comical points and ement of a dog
2. Know the process of monitoring and reporting on a dog's health status	-	uired information nonitor and report n status
	2.2 Explain the moni recording of a do and health status	g's appearance
	2.3 Outline the impo communication v	_
	2.4 Describe health a welfare legislatio organisational po	
	2.5 Demonstrate the and restraint tec Personal Protecti (PPE) used whils	ve Equipment
	2.6 Describe the visusigns of stress aucontraindications	nd any



Qualification Guidance					
	2.7	Explain how visual and physical signs of stress and contraindications can be minimised			
	2.8	Outline the importance of handling and restraint equipment and methods when completing full dog health checks			
	2.9	Identify the normal appearance of a dog's appearance including gums, teeth, nose, eyes, skin/coat, limbs, genital area, body condition			
	2.10	Describe visual signs of good health according to appearance, posture, movement, behaviour, bodily function and social interaction			
	2.11	Describe visual signs of poor health according to appearance, posture, movement, behaviour, bodily function and social interaction			
	2.12	Explain the clinical signs and treatment of endoparasitic and ectoparasitic infections			
	2.13	Explain how dogs being 'in season' can cause risks in the grooming room			
3. Know how to recognise and promote dog's wellbeing	3.1	Outline the requirements of the salon to meet dog welfare			
	3.2	Explain the promotion of health and welfare during dog grooming			
	3.3	Describe the different 'preventative care' types used for dogs			
	3.4	Describe possible emergency first aid situations and the correct procedures to follow if necessary			
	3.5	Describe possible defects in breeds that could impact the dog's health when grooming			
	/ -	'			





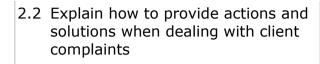
- 3.7 Outline the body systems in a dog which maintain temperature control
- 3.8 Demonstrate monitoring and regulating the natural temperature in dog's body systems



## **Engaging with Dog Grooming Clients**

Unit Reference	A/650/8242		
Level	3		
Credit Value	2		
Guided Learning (GL)	13 hours		
Unit Summary	On completion of this unit, learners will gain the knowledge and skills to effectively engage with dog grooming clients.		
Learning Outcomes (1 to 2)	Assessment Criteria (1.1 to 2.3)		
The learner will	The learner can		
Be able to welcome and engage dog grooming clients	1.1 Outline how to appropriately welcome clients to the organisation		
	1.2 Demonstrate effective and appropriate communication with clients		
	1.3 Describe the preparation of relevant information for a new client during the initial consultation		
	1.4 Demonstrate dealing with clients on the site in accordance with their needs and organisational requirements		
	1.5 Demonstrate dealing with clients in a way which promotes health and safety		
	1.6 Explain how to promote a positive first impression customer loyalty, and customer confidence		
2. Be able to deal with customer complaints	2.1 Carry out the effective management of client complaints in accordance with organisational requirements		





2.3 Maintain customer confidence by taking the appropriate steps following complaints



# Recognition of Prior Learning (RPL), Exemptions, Credit Transfers and Equivalencies

Skills and Education Group Awards policy enables learners to avoid duplication of learning and assessment in a number of ways:

- Recognition of Prior Learning (RPL) a method of assessment that considers whether a learner can demonstrate that they can meet the assessment requirements for a unit through knowledge, understanding or skills they already possess and do not need to develop through a course of learning.
- Exemption Exemption applies to any certificated achievement which is deemed to be of equivalent value to a unit within Skills and Education Group Awards qualification but which does not necessarily share the exact learning outcomes and assessment criteria. It is the assessor's responsibility, in conjunction with the Internal Moderator, to map this previous achievement against the assessment requirements of the Skills and Education Group Awards qualification to be achieved in order to determine its equivalence. Any queries about the relevance of any certificated evidence, should be referred in the first instance to your centre's internal moderator and then to Skills and Education Group Awards.

It is important to note that there may be restrictions upon a learner's ability to claim exemption or credit transfer which will be dependent upon the currency of the unit/qualification and a learner's existing levels of skill or knowledge.

- Where past certification only provides evidence that could be considered for exemption of part of a unit, learners must be able to offer additional evidence of previous or recent learning to supplement their evidence of achievement.
- Credit Transfer Skills and Education Group Awards may attach credit to a
  qualification, a unit or a component. Credit transfer is the process of using
  certificated credits achieved in one qualification and transferring that
  achievement as a valid contribution to the award of another qualification.
  Units/Components transferred must share the same learning outcomes and
  assessment criteria along with the same unit number. Assessors must ensure
  that they review and verify the evidence through sight of:
  - Original certificates OR
  - Copies of certificates that have been signed and dated by the internal moderator confirming the photocopy is a real copy and make these available for scrutiny by the External Moderator.
- Equivalencies opportunities to count credits from the unit(s) from other qualifications or from unit(s) submitted by other recognised organisations towards the place of mandatory or optional unit(s) specified in the rule of combination. The unit must have the same credit value or greater than the unit(s) in question and be at the same level or higher.

Skills and Education Group Awards encourages its centres to recognise the previous achievements of learners through Recognition of Prior Learning (RPL), Exemption, Credit Transfer and Equivalencies. Prior achievements may have resulted from past or present employment, previous study or voluntary activities.



Centres should provide advice and guidance to the learner on what is appropriate evidence and present that evidence to the external moderator in the usual way.

Further guidance can be found in 'Delivering and Assessing Skills and Education Group Awards Qualifications' which can be downloaded from <a href="https://skillsandeducationgroupawards.co.uk/for-centres/">https://skillsandeducationgroupawards.co.uk/for-centres/</a>

#### Certification

Learners will be certificated for all units and qualifications that are achieved and claimed.

Skills and Education Group Awards' policies and procedures are available on the website.

## **Exemptions**

This qualification contains no exemptions. For further details see Recognition of Prior Learning (RPL), Exemptions, Credit Transfers and Equivalencies.



## **Glossary of Terms**

#### **GL** (Guided Learning)

GL is where the learner participates in education or training under the immediate guidance or supervision of a tutor (or other appropriate provider of education or training). It may be helpful to think – 'Would I need to plan for a member of staff to be present to give guidance or supervision?'

GL is calculated at qualification level and not unit/component level.

#### Examples of Guided Learning include:

- Face-to-face meeting with a tutor
- Telephone conversation with a tutor
- Instant messaging with a tutor
- Taking part in a live webinar
- Classroom-based instruction
- Supervised work
- Taking part in a supervised or invigilated formative assessment
- The learner is being observed as part of a formative assessment.

#### **TQT (Total Qualification Time)**

'The number of notional hours which represents an estimate of the total amount of time that could reasonably be expected to be required, in order for a learner to achieve and demonstrate the achievement of the level of attainment necessary for the award of a qualification.' The size of a qualification is determined by the TOT.

TQT is made up of the Guided Learning (GL) plus all other time taken in preparation, study or any other form of participation in education or training but not under the direct supervision of a lecturer, supervisor or tutor.

TQT is calculated at qualification level and not unit/component level.

Examples of unsupervised activities that could contribute to TOT include:

- Researching a topic and writing a report
- Watching an instructional online video at home/e-learning
- Watching a recorded webinar
- Compiling a portfolio in preparation for assessment
- Completing an unsupervised practical activity or work
- Rehearsing a presentation away from the classroom
- Practising skills unsupervised
- Requesting guidance via email will not guarantee an immediate response.